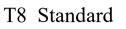
LED Tube





Product Date

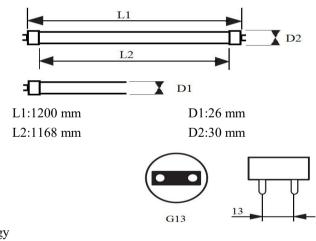
Low energy use

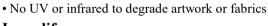
Color Temperature
Color Rendering index
Design Mean Lumens
Luminous efficiency
Power Factor (Min)
Input Voltage
Watts

4100 K Ra 80 2220 Lm 185 Lm/W 0.9 100-277 V 12 W

Bulb	Tube
Base	G13
Length	1200 mm
Design service life	75,000h
Beam Angle	120 D
LED Brand	SAMSUNG
Materail	Aluminum

Dimensional drawing





Long life

• 50x over incandescent

every 3 kW of lighting

- 5x over fluorescent
- Average lifetime 75,000 hours

Less environmental impact

Shockproof and vibration-proof thanks to led technology

Installation

• A 12 W LED matches a 36 W incandescent bulb

• No fluorescents, halogens, mercury, cadmium or

• Lower heat generation reduces A/C load 1 kW for

lead requiring special handling and disposal

